

Furnace Dr Pro - Ethernet USER MANUAL

Version Number 3





COPYRIGHT(C)

No part of this publication may be reproduced, transmitted, transcribed, stored in a retrieval system, or translated into any language or computer language, in any form or by any means, electronic, mechanical, magnetic, optical, chemical, manual, or otherwise, without prior written permission of FURNACE CONTROL CORP.

DISCLAIMER:

The FDPRO is to be used by the industrial operator under his/her direction. Furnace Control Corp. is not responsible or liable for any product, process, damage or injury incurred while using the FDPRO. Marathon Monitors Inc. makes no representations or warranties with respect to the contents hereof and specifically disclaims any implied warranties or merchantability or fitness for any particular purpose.

For assistance please contact: Furnace Control Corp.

TEL: +1 513 772 1000 • FAX: +1 513 326 7090

Toll-Free North America +1-800-547-1055

erika.leeds@group-upc.com

www.group-upc.com

TABLE OF CONTENTS

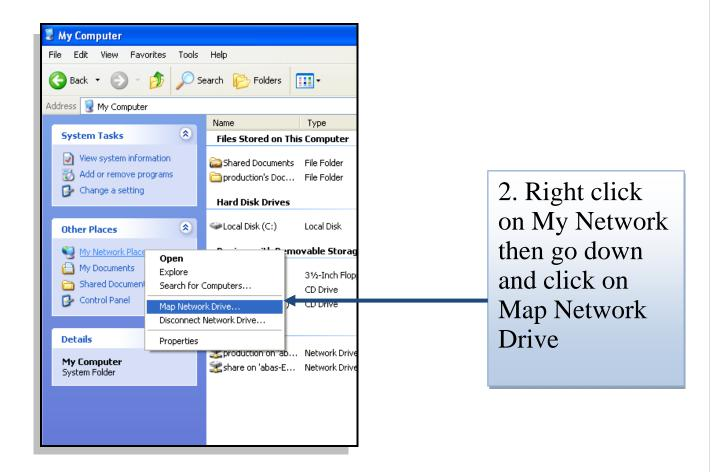
SETUP	

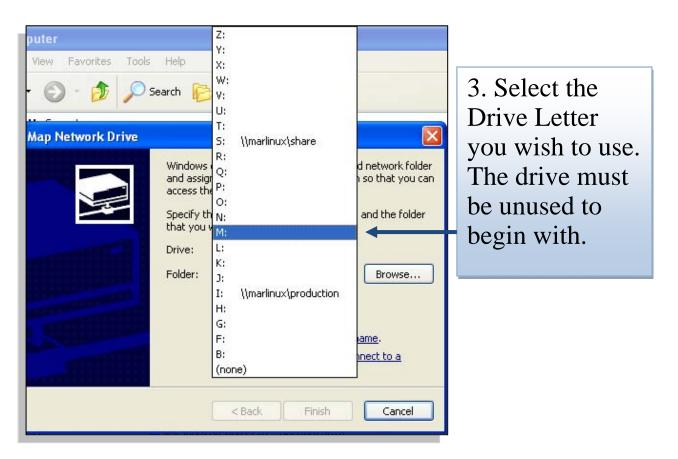
SETUP

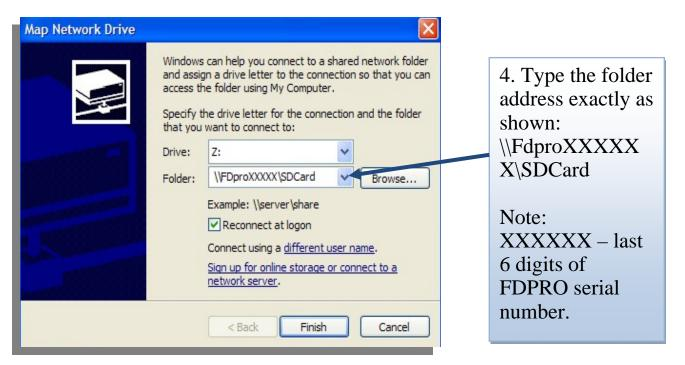
To use your computer to browse to the Log files on your Furnace Dr PRO you will need to setup your network.



1. Start by
navigating to My
Computer from
Windows Explorer.
(Push 'Start' button
or push 'Windows
key' + E at the same
time.





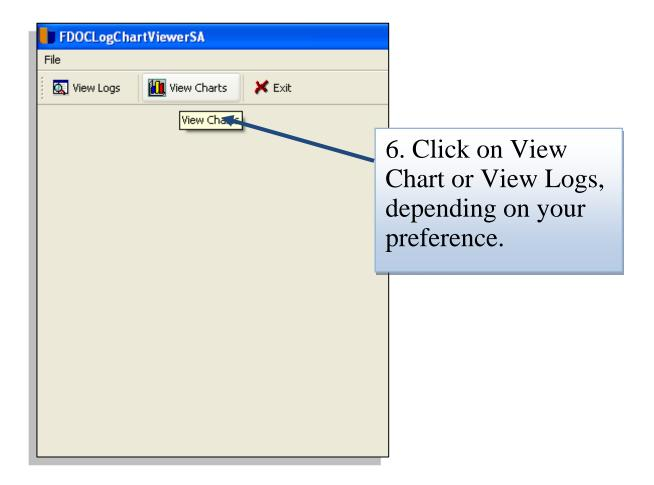


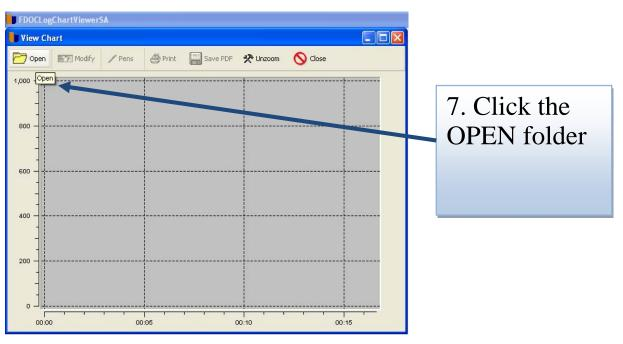
Click Finish.

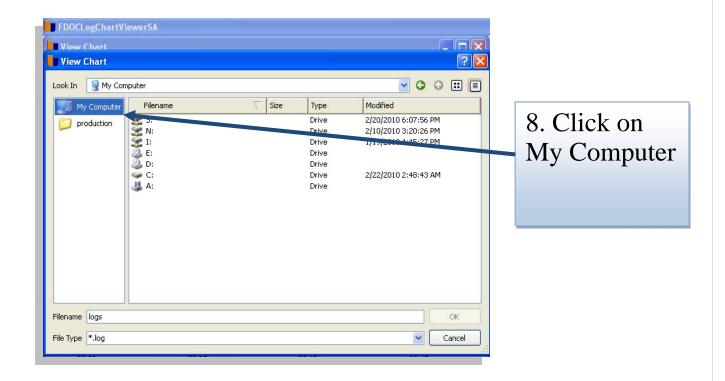


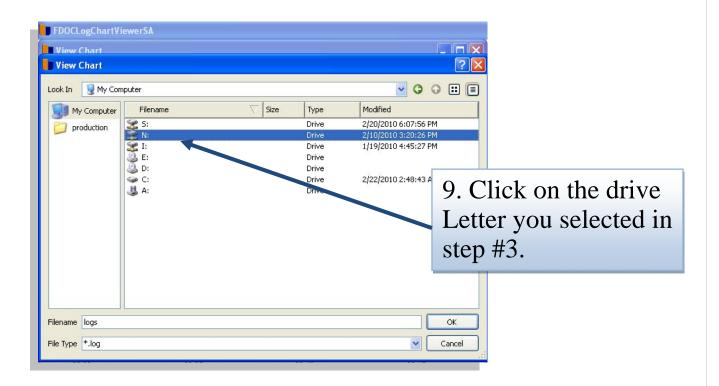
5. Click on the FDLOGVIEWER icon on your desktop.

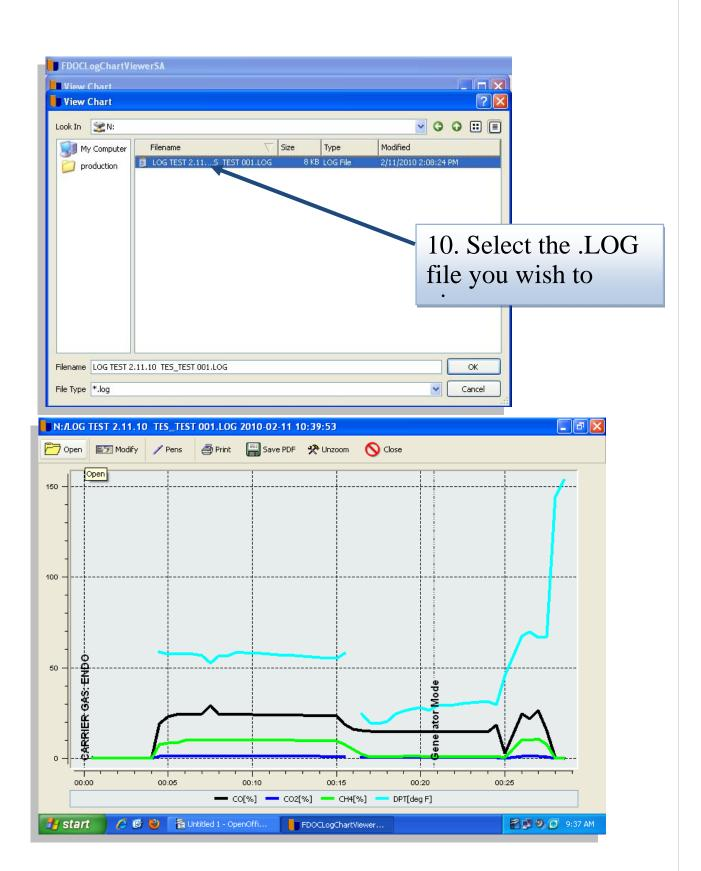
This application is on the CD that comes with your FDPRO.











FDPro - ETHERNET - Version Number 003	Page 10 of 11		
Copyright © 2010, Furnace Control Corp., a member of Unite	ed Process Controls.	All rights to copy, reproduce and transmit are reserved.	ved.

FDPro - ETHERNET - Version Number 003	Page 11 of 11	
Copyright © 2010, Furnace Control Corp., a member of Unite	ed Process Controls.	All rights to copy, reproduce and transmit are reserved.